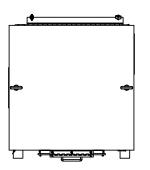
271 Westech Drive, Mt. Pleasant, PA 15666 1-800-423-9911 ♦ info@itsenclosures.com



This enclosure provides a NEMA 12 Rating and is designed for label and laser printers that can be accessed from the front.

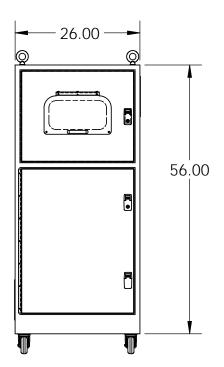
Enclosure Outside Dimensions 56" high x 26" wide x 26" deep Maximum printer size: in the top of enclosure 14"H x 20"W x 23"D. in the bottom of the enclosure 25"H\* x 20"W x 23"D (\*19.5" height with FSS2 fan)

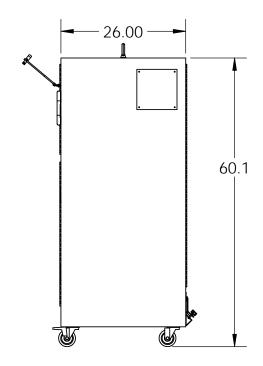
Printer sizes based on the use of SS2-24 sliding shelf.


One hinged printer door with magnetic closure and sliding shelf in top position. Additional access door and sliding assembly are optional.

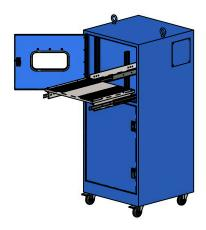
Shelf for storage included in bottom of enclosure. (3 shelves total)

Add Thermal Management including filtered fan system or air conditioning. Heavy Duty, 12 gauge doors, reinforced 12 gauge enclosure with lift eyes. Front locking and rear swivel casters. Rear Split Panel for dust-tight cable entry. Available in Blue or Gray









DATA-5923 Sheet 1 of 1