## **ITSENCLOSURES**

model PB262426-12

Printer Enclosure, large

271 Westech Drive, Mt. Pleasant, PA 15666 1-800-423-9911 ♦ info@itsenclosures.com

**TOP VIEW** 

24.00

Printer enclosure Model PB262426-12 26H x 24W x 28D, outside dimensions.

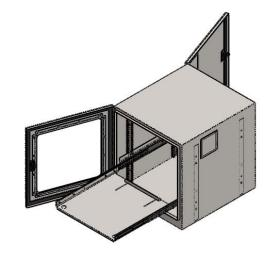
Enclosure body: 14 ga. painted steel includes capability for a heater mount, rear cable seal passage. Locking Front and Rear doors. Front door includes a removable polycarbonate window easily modified for a label slot.

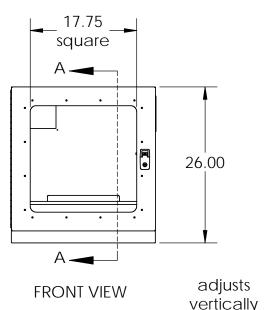
Sliding shelf, 22" extended open, 80 pound capacity \*

\* It may be necessary to secure the enclosure to a mounting surface in order to prevent the enclosure from tipping with a loaded slide fully extended.

Max printer dimensions 21.0 High x 20.0 Wide x 22.0 Deep

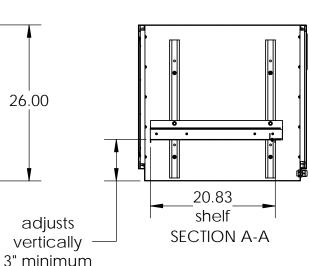
Optional filtered fan creates positive pressure inside the enclosure that will prevent dust entry at the label access slot.

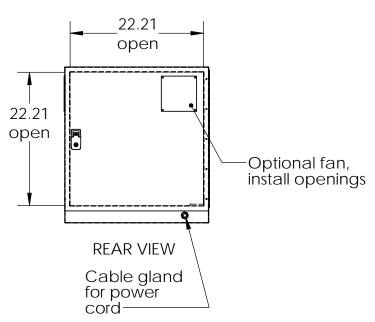




26.00

28.03





DATA-5560 Sheet 1 of 1

ITSENCLOSURES.com

STANDARD PRODUCT DATA SHEET Dimensions are in inches. Specifications are subject to change without notice.